



	TEST R	EPORT	
Kunde: Client:	DIGITAL MATTER EMBEDDEDSOUTH AFRICA (PTY) LT		
Adresse: Address:	Oval, St Georges Block, Cnr Meadowbrook Lane and Sloane Street, Bryanston, Gauteng, South Africa		
Hersteller: Manufacturer:	DIGITAL MATTER EMBEDDEDSOUTH AFRICA (PTY) LT		
Adresse: Address:	Oval, St Georges Block, Cnr Meadowbrook Lane and Sloane Street, Bryanston, Gauteng, South Africa		
Name der Marke: Brand Name:	Digital Matter		
Beschreibungdes Produkts: Product Description:	OYSTER3-4G		
Modelle: Models:	OYSTER3-4G, OYSTER-EDGE-4G, OYSTER3-LORAWAN, OYSTER3-GLOBAL, OYSTER3-2G, OYSTER3-4G-BLUETOOTH		
Bewertung: Rating:	N/A		
Verfahren: Method:	IEC 60529:1989+A1:1999+A2:2013		
Prüfergebnis*: Test result*:	Pass Los Testino	LCS Testi	LCS Testino
Datum der Prüfung: Date of Test:	Datum der Emission: Date of Issue:	Klassifizierung: Classification:	Gegenstand der Prüfung: Test item:
2023/11/17	2023/11/20	Commission Test	IP68 Test
Prüflabor (Testlabor) / Tes Shenzhen Southern LCS Co 101-201, No.39 Building, > Shenzhen, China	ompliance Testing Laboratory	y Ltd. shuikou Community, N	Matian Street, Guangming District,
Test von/Test by:	Check von/Check	k by:	Genehmigt von/Approved by:
Rose Cao	Tomest	le maria	Jesset Stating and
Rose Cao/ Project Engineer	Torres He/ Directo	or J	lesse Liu/ Manager

Dieser Prüfbericht bezieht sich nur auf das o.g. Prüfmuster und darf ohne Genehmigung der Prüfstelle nicht auszugsweise vervielfältigt werden. Dieser Bericht berechtigt nicht zur Verwendung eines Prüfzeichens.

Remark: The duplication of this report or parts of it and its use for advertising purposes is only allowed with permission of the testing laboratory. This report contains the result of examination of the product sample submitted by the applicant. A general statement concerning the quality of the products from the series manufacturer cannot be derived therefore.





General remarks:

- 1. The test results presented in this report relate only to the object tested.
- 2. This report shall not be reproduced, except in full, without the written approval of the Issuing Testing Laboratory. The authenticity of this Test Report and its contents can be verified by contacting the Testing Laboratory, responsible for this Test Report.
- 3. The general information of applicant and manufacturer (such as the name and address), product name, model/type reference, trademark and other similar information contained in this report are all provided by the applicant, the laboratory is not responsible for verifying its authenticity.

Modified Information

Na C I V				
Version	Report No.	Revision Date	Summary	
V1.0	LCSB11083051S	1	Original Version	

General product information:

- All models have the same construction except for the name of the model.
- Unless otherwise specified, the model OYSTER3-4G was chosen as representative model to perform all test.

Equipment used during test:

Instrument	Model/ Type	Calibration Date
Sand and dust test box	SG-500	2023/5/9
Submersible test unit	X8	2023/5/9
Air compressor	OTS-800	1
Temperature and humidity barometer	1	2023/4/27
J Thermocouple	J	2023/11/2
Temperature recorder	34970A	2023/5/9
Test needle(1mm)	AGPCD	2023/5/10
	Sand and dust test box Submersible test unit Air compressor Temperature and humidity barometer J Thermocouple Temperature recorder	Sand and dust test box Submersible test unit X8 Air compressor Temperature and humidity barometer J Thermocouple Temperature recorder 34970A



Shenzhen Southern LCS Compliance Testing Laboratory Ltd.

Add: 101-201, No.39 Building, Xialang Industrial Zone, Heshuikou Community, Matian Street, Guangming District, Shenzhen, China





Dust test for first characteristic numerals 6

Atmospheric conditions for water or dust tests:

Air pressure: 86 kPa to 106 kPa Temperature range: 15℃ to 35℃ Relative humidity: 25 %RH to 75 %RH

Test samples:

Clean and new sample were be tested

Test Method:

The test is made using a dust chamber incorporating the basic principles shown in figure 2 whereby the powder circulation pump may be replaced by other means suitable to maintain the talcum powder in suspension in a closed test chamber. The talcum powder used shall be able to pass through a square-meshed sieve the nominal wire diameter of which is 50 um and the nominal width of a gap between wires 75 um. The amount of talcum powder to be used is 2 kg per cubic metre of the test chamber volume. It shall not have been used for more than 20 tests.

Enclosures are of necessity in one of two categories: Category 1: Enclosures where the normal working cycle of the equipment causes reductions in air pressure within the enclosure below that of the surrounding air, e.g., due to thermal cycling effects. Category 2: Enclosures where no pressure difference relative to the surrounding air is present.

Category 1 enclosures:

The enclosure under test is supported inside the test chamber and the pressure inside the enclosure is maintained below the surrounding atmospheric pressure by a vacuum pump.

The suction connection shall be made to a hole specially provided for this test. If not otherwise specified in the relevant product standard, this hole shall be in the vicinity of the vulnerable parts If it is impracticable to make a special hole, the suction connection shall be made to the cable inlet hole. If there are other holes (for example, more cable inlet holes or drain-holes) these shall be treated as intended for normal use on site.

The object of the test is to draw into the enclosure, by means of depression, a volume of air 80 times the volume of the sample enclosure tested without exceeding the extraction rate of 60 volumes per hour. In no event shall the depression exceed 2 kPa (20 mbar) on the manometer shown in figure 2.

If an extraction rate of 40 to 60 volumes per hour is obtained the duration of the test is 2 h.

If, with a maximum depression of 2 kPa (20 mbar), the extraction rate is less than 40 volumes per hour, the test is continued until 80 volumes have been drawn through, or a period of 8 h has elapsed.

Category 2 enclosures

The enclosure under test is supported in its normal operating position inside the test chamber, but is not connected to a vacuum pump. Any drain-hole normally open shall be left open for the duration of the test. The test shall be continued for a period of 8 h.



Shenzhen Southern LCS Compliance Testing Laboratory Ltd.

Add: 101-201, No.39 Building, Xialang Industrial Zone, Heshuikou Community, Matian Street, Guangming District, Shenzhen, China



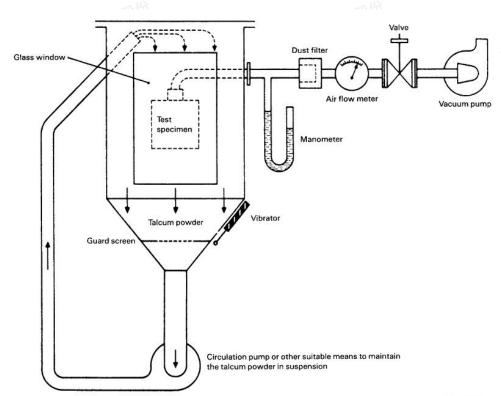
Acceptance Conditions:

The protection is satisfactory if no deposit of dust is observable inside the enclosure at the end of the test. The protection is satisfactory if the test wire of 1,0 mm ϕ shall not penetrate and adequate clearance shall be kept.

Test Result:

oxtimes Pass

Fail

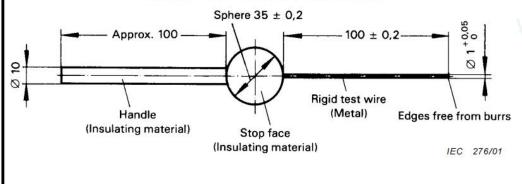


IEC 280/01

NOTE See IEC 60068-2-68, figure 2 valid for La2 only.

Figure 2 - Test device to verify protection against dust (dust chamber)

Test wire 1,0 mm diameter, 100 mm long





Shenzhen Southern LCS Compliance Testing Laboratory Ltd.

Add: 101-201, No.39 Building, Xialang Industrial Zone, Heshuikou Community, Matian Street, Guangming District, Shenzhen, China

Tel: +(86) 0755-29871520 | E-mail: webmaster@lcs-cert.com | Web: www.lcs-cert.com Scan code to check authenticity





Test Item:

Test for second characteristic numeral 8

Atmospheric conditions for water or dust tests:

Air pressure: 86 kPa to 106 kPa Temperature range: 15° C to 35° C Relative humidity: 25 %RH to 75 %RH

Test samples:

Clean and new sample were be tested

Test Method:

The test is made by completely immersing the enclosure in water in its service position as specified by the manufacturer so that the following conditions are satisfied:

- a) the lowest point of enclosures with a height less than 850mm is located 1000mm below the surface of the water:
- b) the highest point of enclosures with a height equal to or greater than 850mm is located 150mm below the surface of the water;
- c) the duration of the test is 1 H;
- d) the water temperature does not differ from that of the equipment by more than 5 K.

However, a modified requirement may be specified in the relevant product standard if the tests are to be made when the equipment is energized and/or its parts in motion.

Acceptance Conditions:

It is the responsibility of the relevant Technical Committee to specify the amount of water which may be allowed to enter the enclosure and the details of a dielectric strength test, if any. In general, if any water has entered, it shall not:

- -be sufficient to interfere with the correct operation of the equipment or impair safety;
- -deposit on insulation parts where it could lead to tracking along the creepage distances;
- -reach live parts or windings not designed to operate when wet;
- -accumulate near the cable end or enter the cable if any.

If the enclosure is provided with drain-holes, it should be proved by inspection that any water which enters does not accumulate and that it drains away without doing any harm to the equipment.

For enclosures without drain-holes, the relevant product standard shall specify the acceptance conditions if water can accumulate to reach live parts.

Test	Resul	t:
------	-------	----

⊠ Pass

Fail



Shenzhen Southern LCS Compliance Testing Laboratory Ltd.

Add: 101-201, No.39 Building, Xialang Industrial Zone, Heshuikou Community, Matian Street, Guangming District, Shenzhen, China




Photo Documentation:

Photo 1: Overall view of model OYSTER3-4G



Photo 2: Overall view of model OYSTER3-4G





1

Shenzhen Southern LCS Compliance Testing Laboratory Ltd.

Add: 101-201, No.39 Building, Xialang Industrial Zone, Heshuikou Community, Matian Street, Guangming District, Shenzhen, China

Tel: +(86) 0755-29871520 | E-mail: webmaster@lcs-cert.com | Web: www.lcs-cert.com Scan code to check authenticity





Photo Documentation:

Photo 3: IP6X test of model OYSTER3-4G



Photo 4: IPX8 test of model OYSTER3-4G





Shenzhen Southern LCS Compliance Testing Laboratory Ltd.
Add: 101-201, No.39 Building, Xialang Industrial Zone, Heshuikou Community, Matian Street, Guangming District, Shenzhen, China





Photo Documentation:

Photo 5:Test result of IP6X and IPX8 test



Photo 6:Test result of IP6X and IPX8 test



---- End of Test Report----



Shenzhen Southern LCS Compliance Testing Laboratory Ltd.
Add: 101-201, No.39 Building, Xialang Industrial Zone, Heshuikou Community, Matian Street, Guangming District, Shenzhen,

Tel: +(86) 0755-29871520 | E-mail: webmaster@lcs-cert.com | Web: www.lcs-cert.com Scan code to check authenticity