


12028 E. Philadelphia St. (562) 696-8718 E-Mail: info@rasmussen.biz

Whittier, CA 90601 U.S.A. FAX: (562) 698-3510 Web: www.rasmussen.biz


FP20B Fire Pit Logs Recommended Configuration




Set Composition—7 logs total:

1—D12	2—C10
1—D13	2—C13
1—D20	

Step One: Place D20 on floor, then cross D12 and D13 on top of D20 as shown below.





Step Two: Place C10 and C13 as shown to left.

Step Three: Place C10 and C13 as shown to right to complete the stack.

Step Four: Move logs to create the desired base diameter.

